# **Cottonwood Classical Prep**



School type
Public State Charter

District

Albuquerque Public Schools

Address

7801 Jefferson St NE Albuquerque, NM 87109 Phone

505-998-1021

**Grades served**Grade 6 - Grade 12

**Principal**John J. Binnert

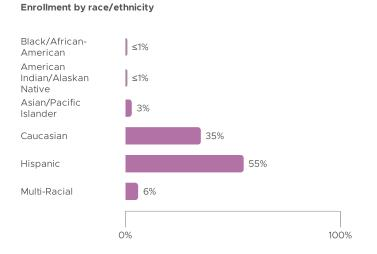
Website

http://www.cottonwoodclassical.org/

# We are a top ranked, publicly funded IB diploma school, serving students grades 6-12 in Albuquerque.

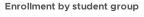
Ranked as one of the top public high schools and charter schools in New Mexico, our students receive a world-class education using IB curriculum. Learning laboratories and Socratic Seminars exemplify our student-centered classrooms, with hands-on coached learning. We offer a wide range of sports and clubs, with a strong emphasis on student culture. Our cross-country and track and field teams have won numerous championships and our We the People team represented New Mexico in Washington, DC.

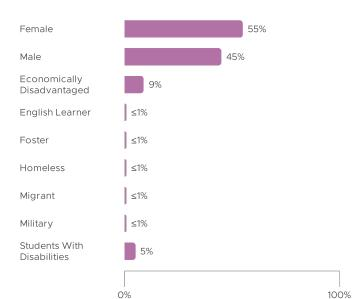
## Total Enrollment: 719



#### What does this mean?

The NM PED celebrates the diversity of its student population. This measure showcases the racial and ethnic diversity of the school or district.





#### What does this mean?

The NM PED celebrates the diversity of its student population. This measure showcases the diversity of students enrolled at the school or district.

## Academic performance

The New Mexico Public Education Department (NM PED) is committed to ensuring every student is adequately equipped to achieve their goals. Academic Performance is one way to understand how well schools are preparing students for their futures.

#### Overall Performance 2018-2019

62

out of 100

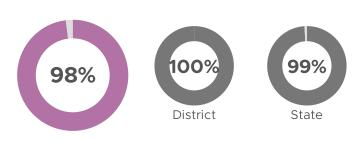
#### What does this mean?

This number represents an overall score for the school. It helps to inform the level of support provided by the PED, and also identifies areas for celebration. The average score for Elementary and Middle Schools is 48, while High Schools average 49. The average overall score for Districts is 53. All schools that score within the top 25% across the state will receive a Spotlight Designation.

#### How was this calculated?

Schools can earn points by performing well in a variety of areas. Some components reflected in a schools overall performance number include school climate, attendance and graduation rates, as well as traditional metrics around academic proficiency and growth. For additional detail on how this number is calculated, please refer to the technical user quide.

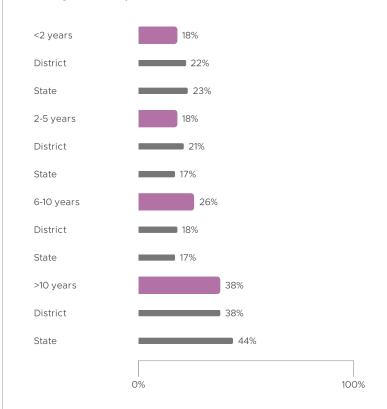
#### **Teacher Certification**



#### What does this mean?

This reports the percentage of teachers at this school who are certified.

#### Average teacher experience



### What does this mean?

This includes the percentage of teachers at this school/district by years of experience.

# Academic performance (continued)

#### **Proficiency rates**



Reading

The reading proficiency rate measures the

percent of students who are reading at the

expected level, or higher, for the student's



The math proficiency rate measures the percent of students whose ability in math is at the expected level, or higher, for the student's grade.

What does this mean?





Science

#### What does this mean?

The science proficiency rate measures the percent of students whose knowledge in science is at the expected level, or higher, for the student's grade.

#### **Academic Growth**

grade.

What does this mean?

Reading

What does this mean?

This measure shows whether students are learning less than, about the same as, or more than other students who are academically similar to them in reading.

Math

## What does this mean?

This measure shows whether students are learning less than, about the same as, or more than other students who are academically similar to them in math.

## **Four-Year Graduation Rate**

#### What does this mean?

This measures the percent of students graduating within four years with a high school diploma. The data for graduation rates is one year behind the data for other accountability measures.

#### Regular Attendance

21%

#### What does this mean?

Regular attendance is the percent of students who attended more than 90% of school days.